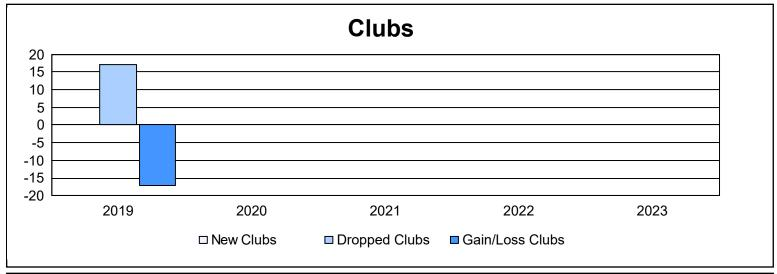
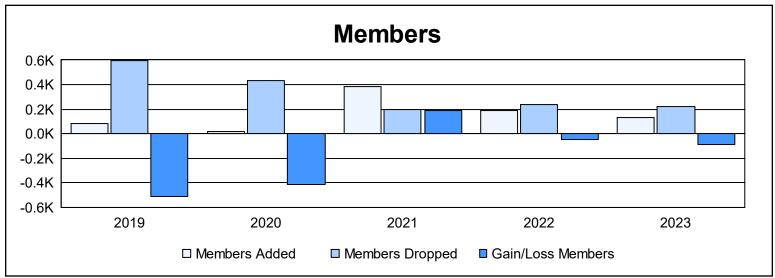
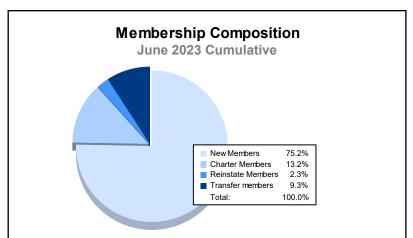
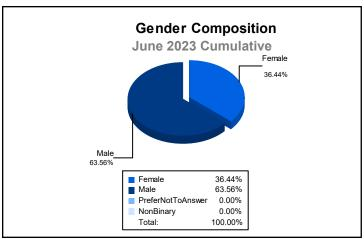
District 383 As of June 2023 Cumulative

Year	New Clubs	Dropped Clubs	Gain/ Loss Clubs	New Members	Charter Members	Reinstate Members	Transfer Members	Total Member Added	Total Members Dropped	Gain/ Loss Members
2018-2019	0	17	-17	52	22	3	6	83	592	-509
2019-2020	0	0	0	0	14	0	3	17	433	-416
2020-2021	0	0	0	306	37	18	25	386	194	192
2021-2022	0	0	0	155	15	5	11	186	235	-49
2022-2023	0	0	0	97	17	3	12	129	221	-92
Average	0	3	-3	122	21	6	11	160	335	-175









MBR0065 Page 2 of 2 5/10/2024 0:27:51PM